

Hamburg, Germany

Programme



SCIENTIFIC COMMITTEE

Dear Colleagues,

Due to the overwhelmingly positive reaction to the 3rd Aortic Live Symposium, we decided to move forward to an annual meeting rhythm at 2 different sites in Germany, with varying foci.

The 4th Aortic Live Symposium will take place in Hamburg on October 23 -24, 2017, in collaboration of the German Aortic Center Hamburg and the West German Heart and Vascular Center Essen.

Numerous live cases will be performed from various sites and displayed in 3D HD quality.

We are looking forward to meeting with you again in Hamburg.

Sincerely yours,

Prof. Tilo Kölbel and Prof. Heinz Jakob

Also on behalf of the co-directors

Course directors



Prof. Tilo Kölbel Hamburg, Germany



Prof. Heinz Jakob Essen, Germany

Co-directors



Prof. Joe Bavaria Philadelphia, USA



Prof. Sebastian Debus Hamburg, Germany



Prof. Christian Detter Hamburg, Germany



Prof. Volkmar Falk Berlin, Germany



Prof. Stephan Haulon Paris, France



Dr. Konstantinos Tsagakis Essen, Germany

FACULTY FACULTY

LOCAL FACULTY, HAMBURG

Lenard Conradi
Holger Diener
Evaldas Girdauskas
Yskert von Kodolitsch
Axel Larena-Avellaneda
Hermann Reichenspurner
Ulrich Schäfer
Moritz Seiffert
Nikolaos Tsilimparis
Sabine Wipper

LOCAL FACULTY, ESSEN

Matthias Thielmann Daniel Wendt

LOCAL FACULTY, BERLIN

Semih Buz Robert Hammerschmidt Jörg Kempfert Christoph Starck Axel Unbehaun

LOCAL FACULTY, REGENSBURG

Piotr Kasprzak Kyriakos Oikonomou Karin Pfister

INVITED FACULTY

Mohamad Bashir, London, United Kingdom Carlos Bechara, Houston, United States Luca Bertoglio, Milano, Italy Dittmar Böckler, Heidelberg, Germany Piergiorgio Cao, Rome, Italy

Stephen Cheng, Hongkong, China Roberto Chiesa, Milano, Italy Rachel Clough, London, United Kingdom Martin Czerny, Freiburg, Germany Ruggero De Paulis, Rome, Italy

Roberto Di Bartolomeo, Bologna, Italy Gebrine El Khoury, Brussels, Belgium Anthony Estrera, Houston, United States Christian Etz, Leipzig, Germany Mark Farber, Chapel Hill, United States

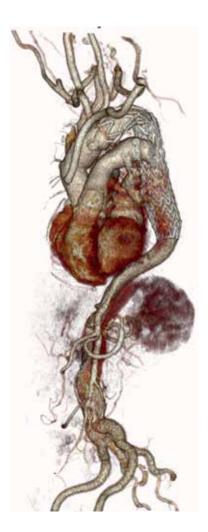
Amando Gamba, Lecco, Italy Martin Grabenwöger, Vienna, Austria Roger Greenhalgh, London, United Kingdom Wolfgang Harringer, Braunschweig, Germany Michael Jacobs, Maastricht, Netherlands

Teng Lee, San Francisco, United States **Vladimir Makaloski,** Bern, Switzerland **Tara Mastracci,** London, United Kingdom **George Matalanis,** Melbourne, Australia **Bernardo Mendes,** Rochester, United States

Bijan Modarai, London, United Kingdom Gustavo Oderich, Rochester, United States Davide Pacini, Bologna, Italy Tim Resch, Malmö, Sweden Jürg Schmidli, Bern, Switzerland

Geert-Willem Schurink, Maastricht, Netherlands Kazuo Shimamura, Osaka, Japan Malakh Shrestha, Hannover, Germany Giordano Tasca, Lecco, Italy Eric Verhoeven, Nuremberg, Germany

Fabio Verzini, Perugia, Italy



Page 4

GENERAL INFORMATION

GENERAL INFORMATION

DATE AND VENUE

October 23-24, 2017

Bucerius Law School

Helmut Schmidt Auditorium

Jungiusstraße 6

20355 Hamburg, Germany

REGISTRATION FEES

Target audience:

Cardiothoracic surgeons, vascular/endovascular surgeons, cardiologists, angiologists, radiologists, trainees, nurses and industry members

Registration fees:

Physicians: 450,- Euro

Industry representatives: 450,– Euro Nurses and technicians: 150,– Euro

WELCOME RECEPTION IN THE INDUSTRY EXHIBIT

October 23, 2017, 18.30

Join us for appetizers and drinks on Monday evening.

CONGRESS ORGANISATION



Congress Organisation and More GmbH

Munich, Germany

Phone: + 49 89 237 57 465 E-Mail: info@cong-o.de www.cong-o.com

ACCREDITATION

Aortic Live 2017 has been rated COMPLIANT with the MedTech Europe Code of Ethical Business Practice.

The medical association Hamburg (Landesärztekammer Hamburg) has provided a total of **20 CME credits** for attendees. Certificates of attendance will be provided after the course.

Details regarding accreditation and rating are posted on the official Aortic Live website: www.aortic-live.com

AUSPICES

The 4th Aortic Live Symposium 2017 is under the auspice of:



The German Society for Thoracic and Cardiovascular Surgery. (DGTHG)



ENDORSEMENT

The 4th Aortic Live Symposium 2017 is endorsed by:

The European Society for Cardiovascular and Endovascular Surgery – ESCVS



European Society for Vascular Surgery -ESVS



Page 6 Page 7

PROGRAMME MONDAY, OCTOBER 23, 2017

PROGRAMME MONDAY, OCTOBER 23, 2017

AORTIC VALVE - ROOT - ASCENDING AORTA

08.00 – 08.05 WELCOME- H. Jakob, T. Kölbel
08.05 – 08.10 Review Aortic Live 2016 – T. Kölbel, H. Jakob
08.10 – 08.15 Welcome – W. Harringer
08.15 – 08.25 Quo vadis cardiovascular surgery: the role of open and endovascular techniques in the future – J. Bavaria
08.25 – 08.30 Cooperation of specialties – J. Schmidli

08.30 - 13.00 SESSION 1: AORTIC VALVE - ROOT - ASCENDING AORTA

facts and perspectives

Chairmen: J. Bavaria, V. Falk

Panel: M. Grabenwöger, W. Harringer, Y. von Kodolitsch, D. Wendt

PRESENTATIONS

Root-aneurysm with AV insufficiency - R. De Paulis

TAVI: future developments - V. Falk

Imaging ascending and root - R. Clough

State of the art in BAV valve repair with root aneurysm and

reimplantation - J. Bavaria

Stroke risk during endovascular ascending and arch

endografting - C. Bechara

VIDEOS

TEVAR for ascending aortic pathologies: tips and tricks – T. Lee

Transcaval access for TAVI - M. Seiffert

Angiovac thrombus retrieval from ascending aorta – **N. Tsilimparis**

AV repair in BAV MIC access - E. Girdauskas

10.10 - 10.40 **COFFEE BREAK**

LIVE CASE TRANSMISSIONS

Valve-Sparing root repair with Getinge Cardioroot graft in sleeve-technique [Essen] – *A. Gamba*

Minimally invasive Aortic Valve Repair [Hamburg] – **G. El Khoury**

Transfemoral TAVI with Medtronic Evolut Pro [Berlin] - A. Unbehaun

Transaxillary TAVI with NVT Allegra [Hamburg] - U. Schäfer, D. Wendt

Transapical TAVI with BostonScientific ACURATE neo

[Hamburg] - L. Conradi

PANEL DISCUSSION

13.00 - 14.00 LUNCH BREAK

AORTIC ARCH

13.00 - 14.00 **LUNCH SYMPOSIUM**

Consider the whole picture – comprehensive therapy solutions by JOTEC

Chairmen: H. Jakob, T. Kölbel

The E-xl Aortic Stent as extension in complicated dissections after frozen

elephant trunk procedures - H. Jakob

New horizon for treatment of arch pathologies - M. Youssef

Sustaining hypogastric flow - preserving pelvic functionality - J. Heckenkamp

14.00 - 18.30 **SESSION 2: AORTIC ARCH**

Chairmen: P. Cao, R. Di Bartolomeo

Panel: C. Detter, A. Estrera, M. Farber, J. Schmidli

PRESENTATIONS

The natural history of aortic arch aneurysms: when to intervene - S. Cheng

How to manage the left subclavian and left vertebral artery

during TEVAR - J. Schmidli

The evolution of FET-technique - H. Jakob

TBAD and FET: Is there an indication for open surgery? - M. Grabenwöger

New branched and fenestrated devices for the aortic arch - M. Farber

VIDEOS

Single sidebranch zone 2 TEVAR - G. Oderich

Debranching techniques: Osaka style - K. Shimamura

Tips and tricks for branched arch endografting - M. Czerny

Tips and tricks for open surgical arch repair - M. Shrestha

16.00 - 16.30 **COFFEE BREAK**

LIVE CASE TRANSMISSIONS

Frozen Elephant Trunk with Jotec E-vita OPEN NEO [Essen] - K. Tsagakis

Frozen Elephant Trunk with Vascutek Thoraflex hybrid [Hamburg] – C. Detter

Branched TEVAR with Cook Zenith Branched Graft [Hamburg] – **S. Haulon**

Fenestrated TEVAR with Cook Zenith Fenestrated Graft [Hamburg] - N. Tsilimparis

TEVAR Zone 2 with Jotec E-vita Thoracic [Berlin] - S. Buz

TEVAR in hostile arch with Gore cTAG (Active Control System)

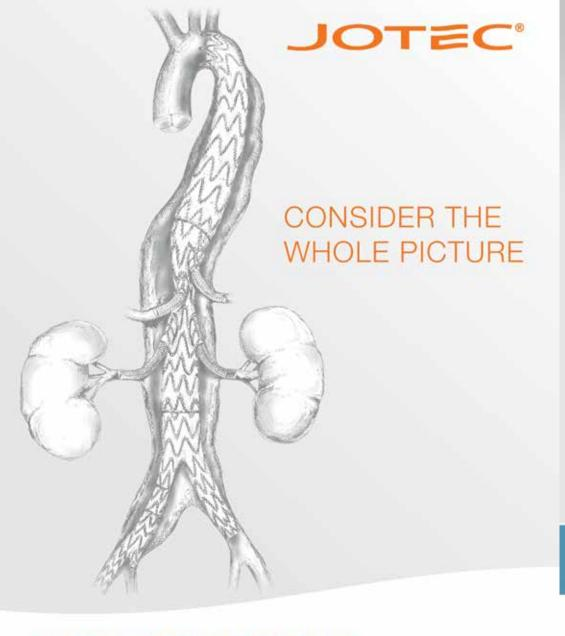
[Regensburg] - K. Pfister/K. Oikonomou

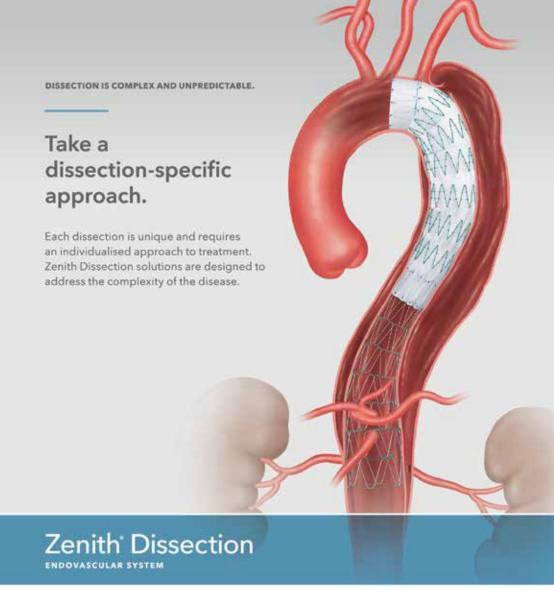
18.30 - 19.00 CTS NET DISCUSSION

M. Bashir, J. Bavaria, G. El Khoury, S. Haulon, H. Jakob, T. Kölbel

18.30 – 20.00 WELCOME RECEPTION IN THE INDUSTRY EXHIBIT

Join us for appetizers and drinks on Monday evening.





SOLUTIONS FOR AORTIC DISEASE

From the aortic arch down to the peripheral vessels:

Discover our extensive range of endovascular products as well as our tailor-made solutions. We can meet all your needs.

For more information on our products visit www.jotec.com



PROGRAMME TUESDAY, OCTOBER 24, 2017

PROGRAMME TUESDAY, OCTOBER 24, 2017

THORACO-ABDOMINAL AORTA

08.00 - 08.15 **REVIEW DAY 1 - T. Kölbel, H. Jakob**

 $08.15-08.30 \quad Open \ and \ endovascular \ techniques \ in \ the \ cardiothoracic$

surgeon's hands- G. Matalanis

08.30 - 13.00 SESSION 3: THORACO-ABDOMINAL AORTA

Chairmen: G.W. Schurink, D. Pacini

Panel: S. Cheng, C. Etz, P. Kasprzak, K. Shimamura

PRESENTATIONS

Open thoraco-abdominal repair in connective tissue disease patient – *A. Estrera*

Endovascular thoraco-abdominal repair in connective tissue disease patients – *T. Mastracci*

The role of work stations on assessment and planning of

endovascular and open repair - T. Resch

Staging techniques to reduce the risk of SCI - C. Etz

Chronic aortic dissection: how to deal with the false lumen in open and endovascular surgery – *L. Bertoglio*

VIDEOS

Bypass techniques for segmental arteries during TAAA

repair - V. Makaloski

The Spider graft for TAAA - S. Wipper

Open thoraco-abdominal repair: Bypass techniques - R. Chiesa

Branched endovascular repair - S. Buz

Hybrid repair in mega aortic syndrome - D. Pacini

10.10 - 10.40 **COFFEE BREAK**

LIVE CASE TRANSMISSIONS

Cervical debranching with Vascutek Gelsoft [Hamburg]

- A. Larena-Avellaneda

TAAA open repair with Getinge Hemashield [Berlin]

- R. Hammerschmidt

Pararenal aneurysm open repair with Vascutek Gelsoft [Hamburg]

- M. Jacobs

Branched EVAR with Cook Zenith T-Branch [Hamburg]

- N. Tsilimparis

Branched EVAR for post dissection TAAA [Regensburg]

- K. Oikonomou

INFRARENAL AORTA

13.00 - 14.00 LUNCH BREAK

14.00 – 16.30 SESSION 4: INFRARENAL AORTA

Chairmen: T. Kölbel, R. Greenhalgh

Panel: D. Böckler, R. Clough, L. Bertoglio, F. Verzini

PRESENTATIONS

What it takes for EVAR to be clinically effective at a fair price - R. Greenhalgh

Tips and tricks using iliac side-branch devices - E. Verhoeven

Techniques to achieve seal in short neck aneurysms - P. Kasprzak

VIDEOS

EVAS - D. Böckler

Tips and tricks for successful EVAR - F. Verzini

Radiation-reduction in endovascular TAAA repair - S. Haulon

LIVE CASE TRANSMISSIONS

Iliac sidebranch EVAR with endovascular repair with Cook Alpha

Abdominal and ZBIS [Hamburg] - B. Modarai

Infrarenal EVAR with Jotec E-tegra [Berlin] - S. Buz

Infrarenal EVAR with Medtronic Tube Grafts and Aptus Heli-FX

[Regensburg] – **K. Pfister**

Aortoiliac repair with Getinge Synergy [Hamburg] – J. Schmidli

16.30 **SUM UP AND FAREWELL** – *T. Kölbel, H. Jakob*

Page 12



Cardioroot

The innovative Aortic Root Graft

Thoughtfully designed to address the challenges of aortic root repair, the Cardioroot Aortic Graft features:

- Anatomically correct shape
- Unique uncrimped section that does not stretch
- Allows easy sewing of valve remnants, or prosthetic valve within the tube, avoiding potential bleeding and shortening the procedure
- · Facilitates estimation of the length required for optimal placement of valve remnants or prosthetic valve to ensure optimal clinical outcomes
- Can be precisely trimmed and shaped in case of remodeling technique procedures

GETINGE 🗱







Vascutek and Bolton Medical invite you to join them during Aortic Live 2017 in Hamburg.



Professor Dr. Christian Detter Thoraflex[™] Hybrid Case

Session Two (Presentations) Monday 23 October 14:00-18:30



Professor Dr. Martin Czerny Tips & Tricks for Branched **Endografting**

Session Two (Presentations) Monday 23 October 14:00-18:30

www.getinge.com

Come and visit us at Booth 11!

EXHIBITORS 'LIST

PLATIN SPONSOR =





SPONSOR 1







GOLD SPONSOR









SILVER SPONSOR







SPONSOR 2







BRONZE SPONSOR =





















Hamburg, Germany



VENUE

Bucerius Law School Helmut Schmidt Auditorium

Jungiusstraße 6 20355 Hamburg, Germany

CONGRESS ORGANISATION

CONGO

Congress Organisation and More GmbH

Munich, Germany Phone: +49 89 237 57 465 E-Mail: info@cong-o.de www.cong-o.com